

Mega-Melville®60 Slabs



Techniseal Sand 1 Bag - Approx. 210 ft2 coverage

Pedestrian - Designed to withstand pedestrian traffic

Mega-Melville® 60 Slabs



	Dimensions (mm) 60 x 570 x 950		Dimensions (in) 2 3/8 x 22 7/16 x 37 3/8
Weight/unit	75 kg		164 lb
Area/unit	0.54 m^2		5.83 ft ²
Area/layer	1.08 m ²		11.66 ft ²
Area/cube	11.88 m²	11 Rows	128.26 ft²
Qty/cube	22 units		22 units
Weight/cube	1674 kg		3690 lb




Colours

Codes	Colours		
PRESTIGE COLOURS			
12053566	Range Amber Beige		
12052360	Rockland Black		
12052362	Range Scandina Grey		
12052363	Range Margaux Beige		
STANDARD COLOURS			
12053565	Range Shaded Grey		
12050262	Range Habano Brown*		
12052361	Range Savannah Beige*		
12052366	Range Newport Grey		
12052278	Range Norvick Grey		

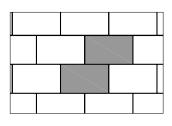
Sold in full cubes only Production location – Bolton * Products available while supplies last

Can be double stacked

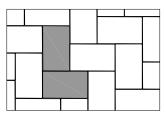
Typical row



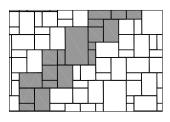
Laying Patterns



LINEAR PATTERN



HERRINGBONE PATTERN



MODULAR PATTERN 83% MELVILLE 60 17% MEGA-MELVILLE 60

Notes

Cover the snow removal tools with Teflon or neoprene protectors to minimize the risk of damage from scratches or concrete shards.

Laying patterns: These laying patterns are by way of example only and represent only a few of many possibilities. Permacon shall not be responsible for the excess or shortage of pavers resulting from installation according to these laying patterns.

Given the high weight of this slab, it is highly recommended to use suction-based lifting equipment for handling and placement (avoid manual installation).